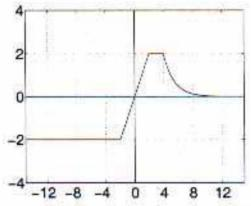
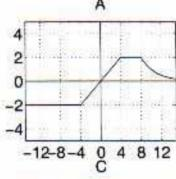
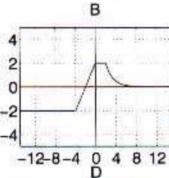
3. (6 points) A function f(x) has the following graph.

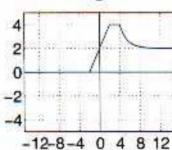


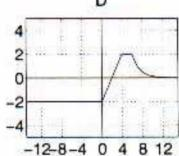
a. Of the four graphs given below, which is the graph of f(x+2)?











b. Write a formula in terms of f for the function whose graph is given in the figure below.

